Embedded Systems Lab

Week 2 - Intro

https://web.cs.hacettepe.edu.tr/~bbm432/ https://piazza.com/hacettepe.edu.tr/spring2019/bbm432434

Lab Sessions

Fridays

Deadline for group formations: Today (08/03/2009)




[∞] 90 min

Groups So Far

- Students who do not form groups by the end of the day will be assigned to a random group.
- Random groups will get embarrassing names assigned by me.







Obtain the equipment

How to prepare for the lab

- 1. Read the lab instructions carefully.
- 2. Do the assignment with your lab partner.
 - Simulation
 - Real Board
- 3. Write and submit a report before the deadline.
- 4. Prepare for the lab demo of your experiment during your lab session.

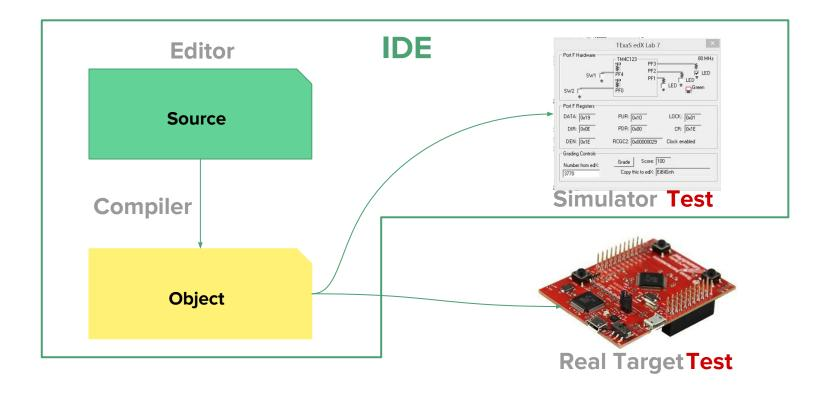
If you get stuck, ask for help on Piazza.

Involvement on Piazza

(or any other kind of helpful contribution to this course)

May earn you extra credit!

Development Process



Writing a Report

Cover Page: Group Name, Teammates' Names and IDs

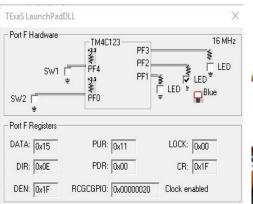
Show the experiment steps and answer the questions.

Brevity, clarity and report structure is important!


Lab Demo

You will demonstrate your lab experiment in person to the TA (both team members must be present).

- 1. Simulation test in IDE
- 2. Real board test on your launchpad







Lab Experiment Grading

Lab grade will include:

- Written report grade
- Lab performance grade


Objectives of this course:

Learn stuff

Have fun

Projects

Start thinking about your project!



Questions?